# Diamond®

Prelude Series





Cabinetry Specifications
February 2016



# These Lowe's Designers have been chosen for their dedication and loyalty to Diamond's Prelude Series. dedication and loyalty to Diamond's Prelude Series ...

# **NORTHEAST**



# **BRANDON HAYES** #2706 - Hatfield, PA

To his customers Brandon is a teacher, a salesman and a customer service ambassador. Brandon excels at explaining the difference between price and value, function versus aesthetics. He educates his customers on the product and the design then directs, not controls the project from design to completion. His sales success in a comparatively low volume store speaks to his ability to prepare, commit, communicate, and follow through. Thank you Brandon for your support!



# **SCOTT BOBRICK** #1206 - Worcester, MA

Selling Diamond Prelude Cabinetry is made easy knowing the construction and value it offers. Showing off an All Plywood Cabinet sample allows a prospective buyer yosee the strength associated with the construction and the durability of it's oil-based finish. At a price point more friendly to a cost conscious demographic, it is easy for a consumer to see that value and quality. As a designer who depends on vendor integrity, working with Diamond Customer Service as well my rep, makes the experience complete and top notch for both my client and I.



# **CENTRAL**

# **ERIC MCCARTY** #780 - Munhall, PA

Eric is the prime example of a Diamond advocate who has shown enormous support towards Diamond over the years. His experience in sales and design has made him a distinguished member of Lowe's which allows him to navigate his clients towards the best value brand in the showroom. On behalf of Masterbrand, we would like to thank him for his current and future business.



# **MATT DAVISON** #670 - Lexington, KY

A truly great designer is the perfect combination of pragmatism and creative visionary. For these qualities and more, look no further than Matt Davison. As a culinary enthusiast himself, Matt understands the balance of functionality and beauty in kitchens and elsewhere. Prelude's versatility allows him creative design freedom without compromising the customer's budget. In over 24 years of cabinet design, Matt's exceptional rapport has spread across the US and abroad. Thank you Matt for your longtime support and Diamond advocacy!

## SOUTH



# **COLLEEN DIDONATO** #1792 - Pampano Beach, FL

Colleen has been with Lowe's for 6 years and a full time designer for 1 year. She trusts Diamond because of the quality of the product and service offered. The love of kitchen design and working with incredible customers is the driver behind her success in such a short period of time. When it comes to a finished design, she wants her customers to "Love it!", which is why she says she sells so much Diamond Prelude.



# **SHELLEY BROWN** #179 - Lake City, FL

Shelley has had an outstanding year selling Prelude in 2015. She is a highly skilled design specialist with over 20yrs experience bringing customers dreams to reality. She works closely with her PSI and store team to meet and exceed customer expectations. Shelley finds that the value and price of Prelude help to close more business in her market. Prelude wins because of their wide variety of colors, wood species, and sizes that make it easy to work with any size project. Prelude allows Shelley to stay up to date for her customers needs with on-trend fashion and unmatched function at a great price point. Congratulations to Shelley for an amazing year selling Prelude, we appreciate the support!



# **WEST**

# **LEOTA LARDNER** #2730 - Paso Robles, CA

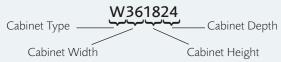
Leota's ability to instantly bond with her customers has made her one of the top sales leaders on the West Coast. She prefers Diamond Prelude because she can give her customers more finish options while not going over their budget. Leota's designs are second to none, and the flexibility of the Prelude product offering makes designing easy. Thanks Leota, and keep smiling!



# **LAURA BONNEAU** #2512 - Wasilla, AK

Laura is only in her second year of cabinet design at the Lowes in Wasilla, Alaska. In that short time, she has become the number one designer in the nation! Laura has the ability to actively listen to her customer's needs and provide them with a high quality Diamond design, that fits their budget and their kitchen dreams. Selling Diamond is easy for Laura because, she knows that she can count on outstanding customer service, design flexibility, quality construction and fast lead times. Laura's passion for kitchen design allows her to utilize the entire Reflections spec book. She even had several of her Diamond kitchens featured in the 2015 Wasilla parade of homes! We could not have a better Diamond advocate in the Alaska market!

# CABINET NOMENCLATURE



The cabinets listed below, and in the following pages, represent a sampling of our most popular cabinets. See your kitchen and bath designer for our full-line of cabinets and their specifications.

#### Here are some things to keep in mind when choosing your cabinets:

For Single Door Cabinets, specify L or R hinging.

All Standard Base Cabinets are available in square door styles only.

 $Vanity\ Utility\ Cabinets\ and\ Linen\ Closet\ Cabinets\ have\ the\ option\ for\ top\ door\ arch\ and\ bottom\ door\ square\ if\ specified.$ 

# Standard Depths and Heights (unless otherwise noted):

Wall Cabinet Depth is 12".

Base Cabinet Depth is 24", Height 34 1/2".

Tall Cabinet Depth is 12" or 24".

Office Cabinet Depth is 21", Height 28 1/2".

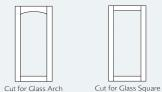
Vanity Cabinet Depth is 18" or 21", Height 32" or 34 1/2".

#### **MULLION SPECIALTY DOORS**





# **CUT FOR GLASS SPECIALTY DOORS**



#### WALL SINGLE DOORS



| A | Wall | Single | Door |  |
|---|------|--------|------|--|

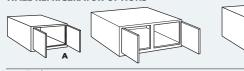
W9\*\* L or R W12\*\* L or R W15\*\* L or R W18\*\* L or R W21\*\* L or R W24\*\* L or R

# WALL DOUBLE DOORS



| A Wall Double Door        | W21**   | W27** | W33** |  |
|---------------------------|---------|-------|-------|--|
|                           | W24**   | W30** | W36** |  |
| <b>B</b> Wall Double Door | W39**   | W45** | W48** |  |
|                           | \\/47** |       |       |  |

#### WALL REFRIGERATOR OPTIONS



Wall Refrigerator
 Wall Refrigerator w/Shelf

VV^^^^24

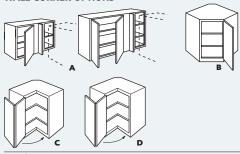
#### WALL THREE DRAWER



| A Wall Three Drawer Single Door | W3D15** L or R | W3D18** L or R | W3D24** L or R | - |
|---------------------------------|----------------|----------------|----------------|---|
| B Wall Three Drawer Double Door |                |                | W3D24**        |   |

 $\label{thm:container} \mbox{TIP: Great for plastics container storage. Store bowls above and organize lids in drawers below.}$ 

#### WALL CORNER OPTIONS



|   | w                                   |                |
|---|-------------------------------------|----------------|
| A | Wall Corner                         | WC**** L or R  |
| В | Diagonal Wall                       | DW***** L or R |
| C | Easy Reach Wall Corner              | ER** L or R    |
| D | Asymmetrical Easy Reach Wall Corner | ER***** L or R |

# WALL LAZY SUSANS

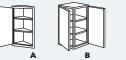


A Diagonal Wall w/Lazy Susan

DW\*\*2424LS L or R

DW\*\*2424S L or R

## WALL END OPTIONS







| A Wall End Cabinet        | WEC12** L or R                      |
|---------------------------|-------------------------------------|
| B Wall End Cabinet        | WEC12**D                            |
| C Wall Transition Cabinet | WTC1230**                           |
| LL RR (grown) LR RL       | WTC1236**<br>WTC1239**<br>WTC1242** |
| D Wall Message Center     | WMC12** L or R                      |

#### WALL END OPTIONS



A Wall Quarter Round End Shelves, Square Top & Bottom Panels

WQRES6\*\*STSB

#### WALL MICROWAVE CABINETS



A Wall Microwave Double Door Cabinet

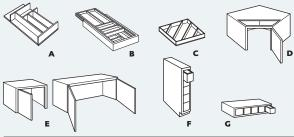
MW\*\*36

#### **DIVIDERS & ORGANIZERS**



| A | Tray Divider Kit      |     | CTDK     |
|---|-----------------------|-----|----------|
| В | Pegged Dish Organizer | PDO | PDOPOSTS |

## **CUTLERY DIVIDERS, WALL CORNER CABINETS,** WALL APPLIANCE GARAGE DOOR, & SPICE DRAWERS



| A Cutlery Insert Wood Organizer      |               | CIW**         |
|--------------------------------------|---------------|---------------|
| B Wood Tiered Cutlery Divider Drawer |               | WTCD**        |
| C Cooking Utensil Divider            |               | CUDD**        |
| <b>D</b> Corner Door                 |               | CD**** L or R |
| E Wall Appliance Garage Door         | WAGD** L or R | WAGD24        |
| F Base Spice Cabinet w/Drawers       |               | BSD6          |
| G Wall Spice Drawer                  |               | WSD**         |

#### WALL/BASE PULLOUT STORAGE









| A Base Pantry Pullout     |        | BPP**      |
|---------------------------|--------|------------|
| B Base Box Column Pullout |        | BBCPO*OL   |
| C Wall Box Column Pullout |        | WBCPO*30OL |
| D Wall Spice Pullout      | WSP9** | WSP12**    |

#### **WALL CHINA & WINE CABINETS**









| A Wall China Display   | WCD**15   |
|------------------------|-----------|
| B Wall Wine Rack       | WNR***    |
| C Wall Wine Cubby      | W6**      |
| D Wine Storage Cabinet | WSC1818** |

#### **RACKS & SHELVES**

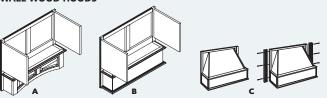


A Wine Glass Holder WGH\*\* **B** Exterior Shelves ES1248

# **ORGANIZERS**



# WALL WOOD HOODS\*

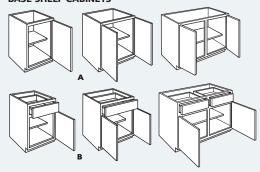


WO\*\*

| A | . Wood Hood Canopy Arched | WHCA** |
|---|---------------------------|--------|
| В | Wood Hood Canopy Square   | WHCS** |
| c | Tapered Wood Hood         | TW/H** |

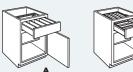
\*Wood hoods do not come with blower kits, order separately.

## **BASE SHELF CABINETS**



| A Full Height Door Base Cabinet | B**FH L or R | B**FH |  |
|---------------------------------|--------------|-------|--|
| <b>B</b> Base Cabinet           | B** L or R   | B**   |  |

# **BASE ORGANIZER CABINETS**



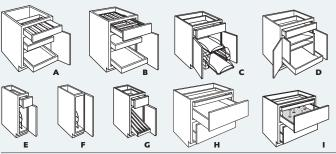
| A Base w/Cutlery Insert Wood Organizer      | B**CIW L or R  | B24CIW  |  |
|---|----------------|---------|--|
| B Base w/Wood Tiered Cutlery Divider Drawer | B**WTCD L or R | B24WTCD |  |

## **BASE WITH ROLL TRAYS**



A Base w/Roll Trays B\*\*RT L or R B\*\*RT (Accommodates up to 2 extra roll trays.\*)

#### **BASE ORGANIZER WITH ROLL TRAYS**



|   | E            | F                        | G                | VISIT I      | Н                | ı              |
|---|--------------|--------------------------|------------------|--------------|------------------|----------------|
| A | Base w/Cutl  | ery Insert Wood Orga     | nizer and Roll T | rays         | B**RTCIW L or R  | B24RTCIW       |
|   |              | lates up to 2 extra roll |                  |              |                  |                |
| В | Base w/Woo   | od Tiered Cutlery Divi   | der Drawer and   | l Roll Trays | B**RTWTCD L or R | B24RTWTCD      |
| C | Base Pots an | ıd Pans Pullout          |                  |              | BPPP24 L or R    | BPPP**         |
| D | Pots & Pans  | Organizer Base w/Dra     | awer             |              | B24PS L or R     | B**PS          |
| E | Base w/Tray  | Divider                  |                  |              |                  | TD** L or R    |
| F | Base Full He | ight w/Tray Divider      |                  |              |                  | TD**FH L or R  |
| G | Base w/Rollo | out Tray Divider         |                  |              |                  | B**TDRO L or R |
| Н | Two Drawer   | Base w/Roll Tray         |                  |              |                  | 2DB**RT        |
| Ī | Two Drawer   | Base w/Roll Trays and    | d Pegged Dish (  | Organizer    |                  | 2DB36RTPDO     |

# BASE SUPERCABINET™

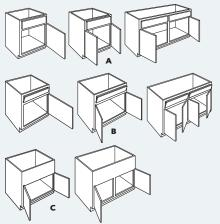






| A | Sink Base SuperCabinet™ w/Tiltout Trays | SB**STS  |
|---|---|----------|
| В | 36" SuperCabinet™                       | BSC36*** |
| C | 30" SuperCabinet™                       | BSC30**  |

# SINK BASES



| A Sink Base                 | SB** L or R   | SB**     |
|-----------------------------|---------------|----------|
| B Sink Base w/Tiltout Trays | SB24ST L or R | SB**ST   |
| C Country Sink Base         |               | CNTVSB** |

# **CORNER SINK BASES**



#### **BASE CORNER OPTIONS**







| A Base Corner                  | BC** L or R    |
|--------------------------------|----------------|
| <b>B</b> Base Easy Reach       | BER** L or R   |
| C Asymmetrical Base Easy Reach | BER**** L or R |

# BASE LAZY SUSANS









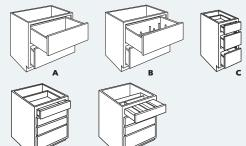






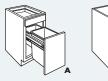
| A Base Lazy Susan Corner w/Full Height Center Hinged Door | BLS36 L or R    |
|---|-----------------|
| <b>B</b> Diagonal Base w/Full Height Door and Lazy Susan  | DAB36S L or R   |
| C Diagonal Base w/Full Height Door & Super Lazy Susan     | DAB36SLS L or R |
| Asymmetrical Super Lazy Susan                             | SLS**** L or R  |
| E Super Lazy Susan  | SLS** L or R    |
| F Solid Wood Super Lazy Susan                             | SLSW** L or R   |
| G Asymmetrical Solid Wood Super Lazy Susan                | SLSW**** L or R |

#### DRAWER BASE CABINETS



| · · · · -  |          |
|--|----------|
| A Two Drawer Base                                  | 2DB**    |
| <b>B</b> Two Drawer Base w/Pegged Dish Organizer   | 2DB36PDO |
| C Three Drawer Base                                | 3DB**    |
| <b>D</b> Four Drawer Base                          | 4DB**    |
| E Four Drawer Base w/Cutlery Insert Wood Organizer | 4DB**CIW |

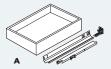
# BASE WASTE CABINETS





| A Base Wastebasket             | BWB**   |
|--------------------------------|---------|
| B Base Wastebasket Full Height | BWB**FH |

#### **ROLL TRAY KITS**



A Roll Tray Kit

RT\*\*\*\*SP

RT\*\*\*\*FXB

#### **BASE END OPTIONS**







| A Base Wine Cubby (Holds 5 bottles.) | BWC6    |
|--------------------------------------|---------|
| B Base End Cabinet                   | BEC24   |
| C Base Transition Cabinet            | BTC12** |

## **BASE OVEN & MICROWAVE CABINETS**





| A Base Oven Cabinet               | BO**       |
|-----------------------------------|------------|
| R Base Microwave Cabinet w/Drawer | BM\N/D**34 |

# **BASE / TALL / VANITY ACCESSORIES**

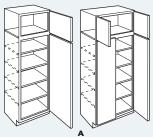






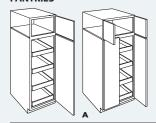
| · ·                |          |           |
|--------------------|----------|-----------|
| A Base Pan Storage |          | BPS**     |
| <b>B</b> CabMat™   | CABMAT** | CABMATV** |
| C Tiles a Tons     |          | TOT##     |

#### **TALL UTILITY CABINETS**



U\*\*\*\*\* A Utility Cabinets U\*\*\*\*\*\* L or R

#### **PANTRIES**



U\*\*\*\*24RT L or R U\*\*\*\*24RT A Utility w/Roll Trays

# **TALL OVEN & MICROWAVE CABINETS**





| A | Single Oven Cabinet | OCS****24 |
|---|---------------------|-----------|
| В | Double Oven Cabinet | OCD****24 |

#### WALL BOOKCASES





| A Wall Bookcase w/Furniture Valence | W****BCFV |
|-------------------------------------|-----------|
| B Wall Bookcase w/Straight Valance  | W****BCVV |

# **BASE OFFICE FURNITURE**







| A Desk Door Drawer Base   | DDO**29** L or R | DDO**29** |
|---------------------------|------------------|-----------|
| <b>B</b> Desk Drawer Base |                  | DDR**2921 |
| C Desk File Drawer Base   |                  | DFD**2921 |

#### **FURNITURE DRAWERS**





| A Furniture Drawer Window Bench | FDWB**1824 |
|---------------------------------|------------|
| <b>B</b> Under Counter Drawer   | UCD****    |

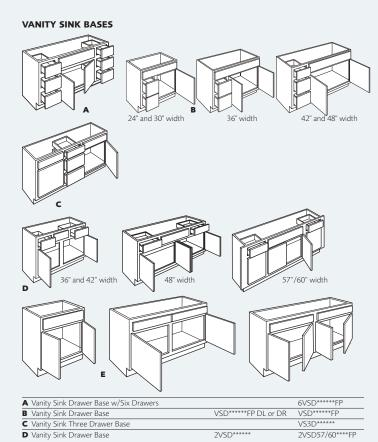
# **VANITY BASE CABINETS**







| A Vanity Drawer Base      | VDB****18       | VDB****21 |
|---------------------------|-----------------|-----------|
| B Vanity Base w/Drawer    | VB****18 L or R | VB*****   |
|                           | VB****21 L or R |           |
| C Vanity Four Drawer Base |                 | 4VDB***** |



#### **VANITY SPECIAL**

E Vanity Sink Base w/False Panels



MV183216 L or R A Special Size Vanity

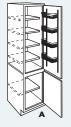
2VSD\*\*\*\*\*FP VSB\*\*\*\*18 L or R

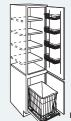
VSB\*\*\*\*21 L or R

VSB\*\*\*\*18

VSB\*\*\*\*21

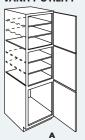
# LINEN CLOSETS





A Linen Closet LC188421 L or R B Linen Closet w/Removable Hamper LCRH188421 L or R

#### VANITY UTILITY



VU188421 L or R A Vanity Utility

# **WALL CABINETS & VANITY MIRROR**



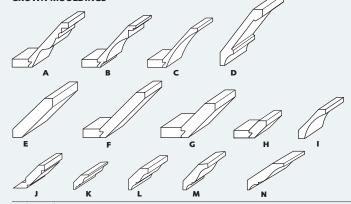
| A Vanity Wall Cabinet   | W**306 L or R W24306                   |
|-------------------------|--|
| B Vanity Wall Towel Bar | VWTB24                                 |
| C Vanity Mirror         | VM**35                                 |
| D Vanity Wall Mirror    | \\\\\\\**3\\\\\\\\\\\\\\\\\\\\\\\\\\\\ |

#### MEDICINE CABINETS



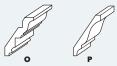
A Single Door Medicine Cabinet MC16

# **CROWN MOULDINGS**



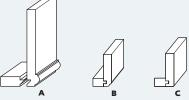
| A Classic Iall Crown          | CLI CROWN8   |
|-------------------------------|--------------|
| B Cornice Tall Crown          | COTCROWN8    |
| C Cove Crown                  | COVECROWN8   |
| <b>D</b> Insert Crown         | INSCROWN8    |
| E Large Shaker Crown          | LSHAKER8     |
| F Large Straight Angle Crown  | LSACROWN8    |
| G Medium Straight Angle Crown | MSACROWN8    |
| H Straight Angle Crown        | SACROWN8     |
| ■ Small Cove Crown Moulding   | SMCOVECROWN8 |
| J Shaker Crown                | SHKRCRM8     |
| K Small Crown                 | SCM8         |
| L Solid Wood Crown            | SWCRM8       |
| M Solid Wood Large Crown      | SWLCRM8      |
| N Solid Wood Tall Crown       | SWTCRM8      |
|                               |              |

#### **CROWN MOULDINGS**



SWVCRM8 O Solid Wood Victorian Crown P Tall Crown MTCROWN8


## STARTER MOULDINGS



| A Soffit Filler Moulding  | SFM8  |
|---------------------------|-------|
| <b>B</b> Starter Moulding | STR8  |
| C Startor Moulding Shakor | SZRZS |

#### MOULDING INSERTS





# **ACCENT MOULDINGS**









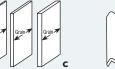


| G H I                         | K     |
|-------------------------------|-------|
| A Cabinet Panel Edge          | CPE8  |
| B Countertop Edge-Traditional | TCM8  |
| C Flat Scribe                 | SM8   |
| <b>D</b> Library              | LBRM  |
| E Mirror Frame                | WMF8  |
| F Ogee Edge                   | OGEEM |
| G Single Bead Edge            | SBE8  |
| H Small Scribe                | SSM8  |
| ■ Soffit Trim                 | TSTM  |
| J Triple Bead Edge            | TBEM  |
| K Triple Read Pilaster        | TRP8  |

#### **TOE MOULDINGS**







| A Baseboard        |          | BBM8     |
|--------------------|----------|----------|
| B Baseboard-Shaker |          | BBMSH8   |
| C Toeboard         | TB8LAM18 | TB8LAM12 |
|                    | TB8WD14  |          |
| D Toekick Cap      |          | TKC      |

#### **LIGHT RAILS**



| Cap Moulding              | CAPM |
|---------------------------|------|
| Light Baffle-Square       | LB2  |
| Light Rail Moulding       | LRM  |
| Small Light Rail Moulding | SMLR |
| Valley Forge Moulding     | VFR8 |

#### **CORNER MOULDINGS**



| A Inside Corner             | ICM8  |
|-----------------------------|-------|
| B Outside Corner            | OCM8  |
| C Outside Corner 135°       | OC135 |
| D Quarter Round             | QRM   |
| E Shoe-Convex Inside Corner | SHM8  |

| VALANCES                    |   |         |
|-----------------------------|---|---------|
| A                           | В | ·       |
| A Arched Valance            |   | AV**    |
| B Furniture Valance         |   | FV**    |
| C Paiced Panel Arch Valance |   | IDD\/** |

# **DECORATIVE OVERLAYS**

**D** Straight Valance



ACOVLY

# **DECORATIVE ORNAMENTS**



\_\_\_\_ Beaded



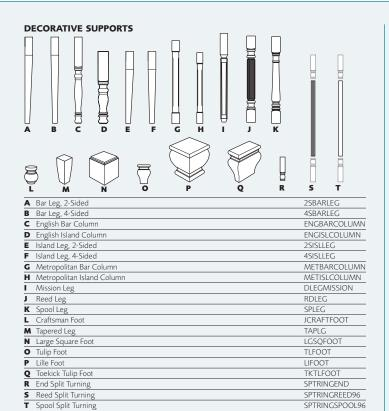


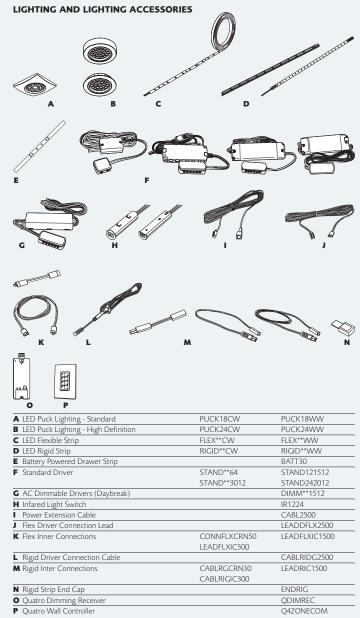
| A Corner Rosette-Fluted  | FFRC3X3      |
|--------------------------|--------------|
| Beaded                   | BFRC3X3      |
| <b>B</b> Mission Rosette | ROSETTEMIS   |
| C Mission Tile           | JTILEMISSION |

# **DECORATIVE CORBELS & SHELF SUPPORTS**



| Α | 9" Art Corbel             | CORBELART9  |
|---|---------------------------|-------------|
| В | 13" Large Corbel          | LGCORBEL    |
| C | Mission Corbel            | CORBELMIS*  |
| D | Olde World Corbel         | CORBELOWD5  |
| E | Scroll Corbel             | CORBELSCR*  |
| F | Arts & Crafts Bracket     | JBRACKETART |
| G | Arts & Crafts Open Corbel | JCORBELARTO |
| Н | Snack Bar Support         | SBS         |
|   |                           |             |





# **DIAMOND CUSTOMER SERVICE**

# Here to Help

MBCI U.S. Customer Service Phone: 1.800.766.1126
MBCI Canada Customer Service Phone: 1.855.722.2152
MBCI Customer Service Fax: 1.877.333.7122

MBCI Customer Service Operating Hours: Mon-Fri, 7:30am-8:00pm EST Sat, 9:00am-1:00pm EST

**Take Two:** Please take two telephone numbers for your consumer when processing the fields in "Design Information." This will help our home delivery agent effectively contact your consumer when scheduling delivery.

**Always Enter E-Mail:** In 20-20 "Design Information," enter your consumer's e-mail address (or you can enter your own e-mail address) to receive a series of e-mail communications from Diamond Customer Service that cover topics including:

- What to expect during your purchase
- Estimated delivery information
- Order production status
- Shipment confirmation

**http://tracker.diamondatlowes.com/Designer:** Obtain order status information anytime. Always available - access through LowesNet.

**Lead Time:** Our goal is to ship from our manufacturing facility within three to four weeks of order. Typically, add one week for home delivery.

**Future Hold** is available. If your consumer is ready to purchase, but is not ready to receive product, we will hold your order for up to 150 days. Call Diamond Customer Service when placing the order, note your PO# and the date the consumer would like to receive product. The order will be held and processed through our manufacturing facility in accordance with requested delivery date.

**Order Cut-Off:** Orders are processed daily, Monday through Friday, except holidays.

**Order Acknowledgments:** Faxed to you one hour after order has been processed and accepted. You have 24 hours to make changes to your order without penalty.

**Open Order Reports:** Faxed to your store every Saturday and Wednesday morning. These reports list all open orders in our system, the date LTL and FedEx orders are scheduled to leave the manufacturing facility, the carrier and the date range fleet or home delivery orders are expected to arrive at your store or the delivery agent. A firm delivery date will be added when an appointment is made with your store or the delivery agent.



Diamond® Prelude™, a division of MasterBrand Cabinets, Inc.

# **MBCI Customer Service Operating Hours:**

Mon-Fri, 7:30am-8:00pm EST Sat, 9:00am-1:00pm EST

MBCI U.S. Customer Service Phone: **1.800.766.1126** MBCI Canada Customer Service Phone: **1.855.722.2152** 

MBCI Customer Service Fax: 1.877.333.7122

| ASM name: _ |  |  |
|-------------|--|--|
| ASM phone:_ |  |  |
| ASM email:  |  |  |